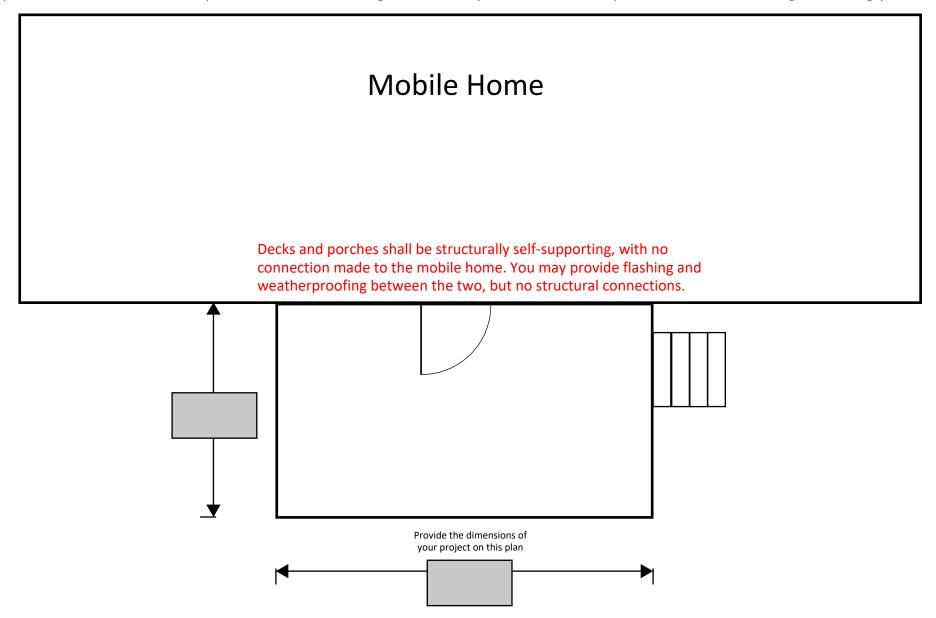
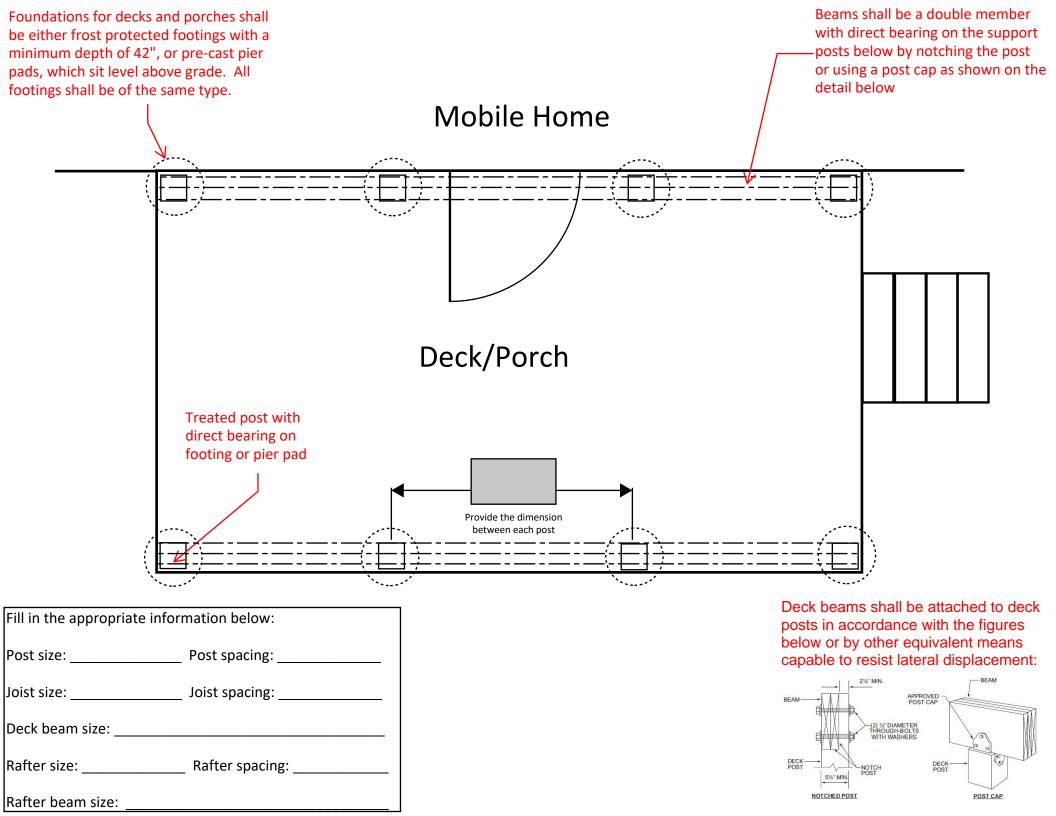
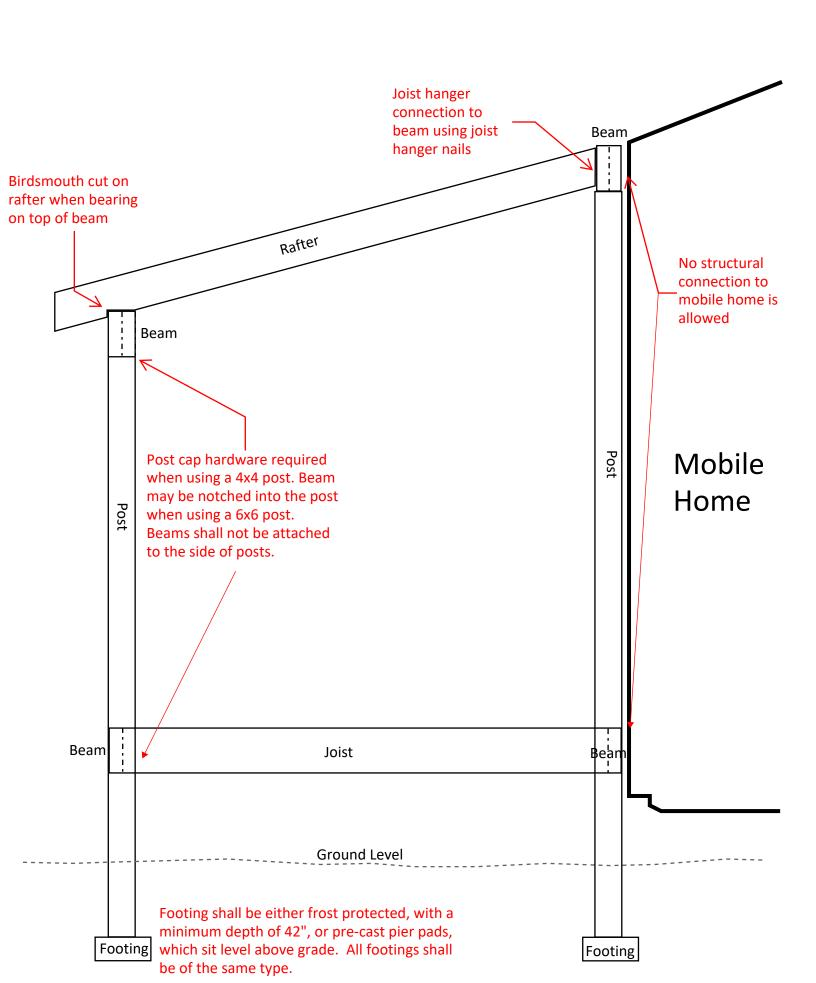
A building permit is required to add a deck or a porch to a mobile home. A set of building plans is required to obtain a building permit. You may use these documents as a set of building plans by adding dimensions and specific framing details where appropriate. The pictures are intended to represent common configurations. If yours is different, please alter the drawing accordingly.

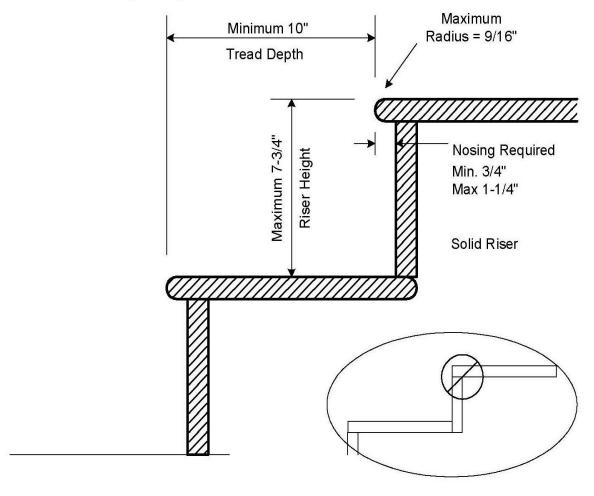






# **Treads & Risers**

Treads & Risers shall be uniform throughout flight



#### **STAIR PROFILE:**

## **NOSING REQUIRED:**

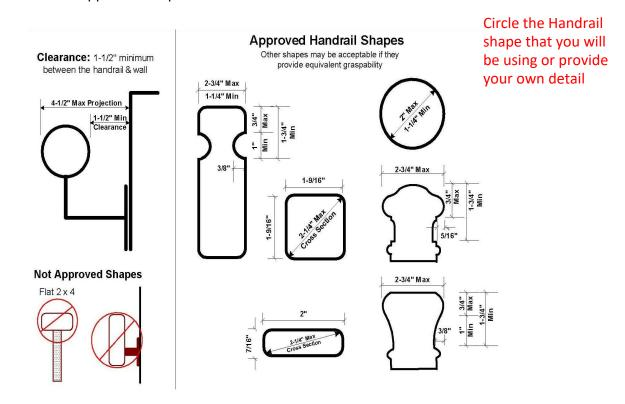
- A nosing not less than 3/4" and not more than 1-1/4" shall be provided on stairs with solid risers.
- The greatest nosing projection shall not exceed the smallest by more than 3/8 inch.
- A nosing is not required where the tread depth is a minimum of 11 inches.

#### RISERS:

- Risers shall be solid or
- May be open risers if the opening between treads does not permit the passage of a 4" diameter sphere.

#### Handrails Required

Stairways with 4 or more risers shall have a graspable handrail between 34" - 38" above the stairs, continuous for the full length of the flight, from a point directly above the top riser to a point directly above the lowest riser. Approved shape shown below:



### **Guards Required**

Porches and decks that are located more than 30 inches above grade shall have a guard that is at least 36 inches in height. Open sides of stairs (or ramps) with a total rise of more than 30 inches above grade shall have a guard that is at least 34 inches in height. Required guards shall not allow the passage of a 4 inch sphere.

